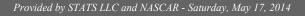
///**II** NASCAR.



Loop Data Statistics Post-Race Report

NASCAR Sprint All-Star Race May 17, 2014







U



Average Running Position

Sum of driver position on each lap - divided by the laps run in the race.

NASCAR Sprint All-Star Race Charlotte Motor Speedway May 17, 2014

Rk.	Car Number	Driver	Team	Finish Pos.	Average Place
1	4	Kevin Harvick	Hunt Brother's Pizza	2	4.211
2	99	Carl Edwards	Fastenal	5	5.244
3	24	Jeff Gordon	Drive to End Hunger	17	6.050
4	1	Jamie McMurray	Bass Pro	1	6.278
5	5	Kasey Kahne	Time Warner Cable	14	6.378
6	88	Dale Earnhardt Jr.	National Guard	4	7.000
7	48	Jimmie Johnson	Lowe's Patriotic	6	7.156
8	2	Brad Keselowski	Miller Lite	10	8.133
9	20	Matt Kenseth	Home Depot Husky	3	8.222
10	41	Kurt Busch	Haas Automation	11	9.956
11	55	Brian Vickers	Aaron's Dream Machine	8	10.589
12	15	Clint Bowyer	Charter	7	10.911
13	11	Denny Hamlin	FedEx Express	9	10.956
14	31	Ryan Newman	CAT/Quicken Loans	16	13.337
15	78	Martin Truex Jr.	Furniture Row	18	13.533
16	18	Kyle Busch	M&M's	21	13.618
17	16	Greg Biffle	3M	19	13.900
18	47	A J Allmendinger	Freightliner/Miller Welders	20	15.191
19	14	Tony Stewart	Bass Pro Shops Tracker Boats	12	16.533
20	22	Joey Logano	Shell Pennzoil	22	16.573
21	34	David Ragan	Taco Bell	13	17.656
22	98	Josh Wise	Dogecoin/Reddit.com	15	17.967











Box Score

NASCAR Sprint All-Star Race Charlotte Motor Speedway May 17, 2014

Gree	Green Flag Passes for the Lead: 11																				
Car			Mid	9 Laps		High	Low	Avg	Pass	Green	Times	Quality	Quality	Fastest	Laps in	Laps	Laps	Laps	Total	Driver	
No.	Driver	Start	Race	to Go	Finish	Pos	Pos	Pos	Diff.	Passes	Passed	Passes	Passes	Laps	Top 15	in	Led	Led	Laps	Rating	Pts
1	Jamie McMurray	11	1	1	1	1	18	6	0	19	19	11	57.9	5	85	94.4	31	34.4	90	120.3	0
4	Kevin Harvick	3	5	3	2	1	14	4	5	35	30	35	100.0	19	90	100.0	5	5.6	90	123.9	0
20	Matt Kenseth	8	4	4	3	3	17	8	5	39	34	29	74.4	3	87	96.7	0	.0	90	88.3	0
88	Dale Earnhardt Jr.	6	6	5	4	3	11	7	-5	34	39	29	85.3	1	90	100.0	0	.0	90	92.4	0
99	Carl Edwards	1	8	2	5	1	14	5	-12	34	46	25	73.5	3	90	100.0	18	20.0	90	99.1	0
48	Jimmie Johnson	5	9	6	6	5	12	7	0	32	32	30	93.8	4	90	100.0	0	.0	90	85.1	0
15	Clint Bowyer	9	17	7	7	4	18	11	16	40	24	30	75.0	0	80	88.9	0	.0	90	67.8	0
55	Brian Vickers	16	12	8	8	5	17	11	-2	29	31	29	100.0	4	85	94.4	0	.0	90	71.6	0
11	Denny Hamlin	22	15	10	9	1	22	11	6	45	39	19	42.2	1	62	68.9	5	5.6	90	54.1	0
2	Brad Keselowski	13	3	11	10	2	20	8	18	40	22	17	42.5	1	80	88.9	0	.0	90	73.3	0
41	Kurt Busch	18	13	9	11	2	20	10	2	53	51	27	50.9	0	70	77.8	0	.0	90	57.8	0
14	Tony Stewart	15	16	12	12	12	22	17	-1	15	16	4	26.7	0	35	38.9	0	.0	90	41.0	0
34	David Ragan	20	18	13	13	12	22	18	-1	12	13	3	25.0	0	31	34.4	0	.0	90	36.4	0
5	Kasey Kahne	7	2	14	14	1	15	6	2	31	29	31	100.0	10	90	100.0	20	22.2	90	95.3	0
98	Josh Wise	19	19	15	15	11	22	18	-11	6	17	3	50.0	2	17	18.9	0	.0	90	32.4	0
31	Ryan Newman	21	14	16	16	5	22	13	1	40	39	23	57.5	0	71	78.9	0	.0	77	44.0	0
24	Jeff Gordon	4	11	17	17	2	17	6	-5	28	33	28	100.0	9	60	66.7	0	.0	60	87.1	0
78	Martin Truex Jr.	12	7	18	18	4	19	14	-5	17	22	6	35.3	0	34	37.8	0	.0	60	37.6	0
16	Greg Biffle	14	10	19	19	3	19	14	-6	25	31	14	56.0	0	23	25.6	0	.0	60	36.4	0
47	A J Allmendinger	17	20	20	20	9	20	15	0	6	6	6	100.0	0	30	33.3	0	.0	30	41.5	0
18	Kyle Busch	2	21	21	21	1	21	14	-4	9	13	9	100.0	4	25	27.8	11	12.2	25	90.6	0
22	Joey Logano	10	22	22	22	9	22	17	-3	7	10	6	85.7	1	25	27.8	0	.0	25	50.7	0

Provided by STATS LLC and NASCAR - Saturday, May 17, 2014

STRTS.



Box Score Glossary

Driver	Mid Start Race	9 Laps to Go	Finish	High Pos	Low Pos	Avg Pos	Pass Diff.	Green Passes	Green Times Passed	Quality Passes	% of Quality Passes	# of Fastest Laps	Laps in Top 15	% of Laps in	Laps Led	% of Laps Led	Total Laps	Driver Rating	Pts
Column Name																			
Driver Rating:	Formula comb Under Green,	U	U	U		·	· 1	· · · · · · · · · · · · · · · · · · ·	U	U	sition while	e on Lead	Lap, Avera	ige Spee	d				
Fastest Laps:	How many tin	nes driver	had the fa	stest lap	of all d	rivers													
Green Passes:	Green flag pas	sses for po	sition																
Green Times Passed:	Number of tin	nes passed	under a g	reen flag	5														
Passing Differential:	Total passes n	ninues the	number of	times p	assed u	nder a	green fl	ag											
								r a green											





L



1 . 3

Closers

Positions improved in the last 10 percent (9 laps) of the race.

NASCAR Sprint All-Star Race Charlotte Motor Speedway May 17, 2014

Rk.	Car Number	Driver	Team	9 Laps To Go	Finish Pos.	Pos Gained
t1	88	Dale Earnhardt Jr.	National Guard	5	4	1
t1	11	Denny Hamlin	FedEx Express	10	9	1
t1	4	Kevin Harvick	Hunt Brother's Pizza	3	2	1
t1	20	Matt Kenseth	Home Depot Husky	4	3	1
t1	2	Brad Keselowski	Miller Lite	11	10	1
t6	47	A J Allmendinger	Freightliner/Miller Welders	20	20	0
t6	16	Greg Biffle	3M	19	19	0
t6	15	Clint Bowyer	Charter	7	7	0
t6	18	Kyle Busch	M&M's	21	21	0
t6	24	Jeff Gordon	Drive to End Hunger	17	17	0
t6	48	Jimmie Johnson	Lowe's Patriotic	6	6	0
t6	5	Kasey Kahne	Time Warner Cable	14	14	0
t6	22	Joey Logano	Shell Pennzoil	22	22	0
t6	1	Jamie McMurray	Bass Pro	1	1	0
t6	31	Ryan Newman	CAT/Quicken Loans	16	16	0
t6	34	David Ragan	Taco Bell	13	13	0
t6	14	Tony Stewart	Bass Pro Shops Tracker Boats	12	12	0
t6	78	Martin Truex Jr.	Furniture Row	18	18	0
t6	55	Brian Vickers	Aaron's Dream Machine	8	8	0
t6	98	Josh Wise	Dogecoin/Reddit.com	15	15	0
21	41	Kurt Busch	Haas Automation	9	11	-2
22	99	Carl Edwards	Fastenal	2	5	-3





Driver Rating

Formula combining the following categories: Win, Finish, Top-15 Finish, Average Running Position While on Lead Lap, Average Speed Under Green, Fastest lap, Led Most Laps, Lead-Lap Finish. Maximum: 150 points per race.

NASCAR Sprint All-Star Race Charlotte Motor Speedway

May 17, 2014

Rk.	Car Number	Driver	Team	Finish Pos.	Driver Rating
1	4	Kevin Harvick	Hunt Brother's Pizza	2	123.9
2	1	Jamie McMurray	Bass Pro	1	120.3
3	99	Carl Edwards	Fastenal	5	99.1
4	5	Kasey Kahne	Time Warner Cable	14	95.3
5	88	Dale Earnhardt Jr.	National Guard	4	92.4
6	18	Kyle Busch	M&M's	21	90.6
7	20	Matt Kenseth	Home Depot Husky	3	88.3
8	24	Jeff Gordon	Drive to End Hunger	17	87.1
9	48	Jimmie Johnson	Lowe's Patriotic	6	85.1
10	2	Brad Keselowski	Miller Lite	10	73.3
11	55	Brian Vickers	Aaron's Dream Machine	8	71.6
12	15	Clint Bowyer	Charter	7	67.8
13	41	Kurt Busch	Haas Automation	11	57.8
14	11	Denny Hamlin	FedEx Express	9	54.1
15	22	Joey Logano	Shell Pennzoil	22	50.7
16	31	Ryan Newman	CAT/Quicken Loans	16	44.0
17	47	A J Allmendinger	Freightliner/Miller Welders	20	41.5
18	14	Tony Stewart	Bass Pro Shops Tracker Boats	12	41.0
19	78	Martin Truex Jr.	Furniture Row	18	37.6
t20	16	Greg Biffle	3M	19	36.4
t20	34	David Ragan	Taco Bell	13	36.4
22	98	Josh Wise	Dogecoin/Reddit.com	15	32.4



///**II NASCAR**.





G



Fastest Drivers Early In a Run

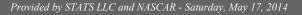
Ranks each driver during the first 25 percent of laps run since a pit stop. Only includes drivers finishing within five laps of the leader.

NASCAR Sprint All-Star Race

Charlotte Motor Speedway

May 17, 2014

	Car			Finish	Laps	
Rk.	Number	Driver	Team	Pos.	Completed	Speed
1	4	Kevin Harvick	Hunt Brother's Pizza	2	90	190.991
2	88	Dale Earnhardt Jr.	National Guard	4	90	189.578
3	48	Jimmie Johnson	Lowe's Patriotic	6	90	189.367
4	99	Carl Edwards	Fastenal	5	90	189.325
5	20	Matt Kenseth	Home Depot Husky	3	90	189.284
6	1	Jamie McMurray	Bass Pro	1	90	189.090
7	55	Brian Vickers	Aaron's Dream Machine	8	90	188.187
8	15	Clint Bowyer	Charter	7	90	188.021
9	5	Kasey Kahne	Time Warner Cable	14	90	187.888
10	11	Denny Hamlin	FedEx Express	9	90	187.742
11	41	Kurt Busch	Haas Automation	11	90	187.374
12	2	Brad Keselowski	Miller Lite	10	90	187.348
13	14	Tony Stewart	Bass Pro Shops Tracker Boats	12	90	186.123
14	34	David Ragan	Taco Bell	13	90	184.209
15	98	Josh Wise	Dogecoin/Reddit.com	15	90	183.411







L



Fastest Drivers Late In a Run

Ranks each driver during the last 25 percent of laps run since a pit stop. Only includes drivers finishing within five laps of the leader.

NASCAR Sprint All-Star Race

Charlotte Motor Speedway

May 17, 2014

	Car			Finish	Laps	
Rk.	Number	Driver	Team	Pos.	Completed	Speed
1	4	Kevin Harvick	Hunt Brother's Pizza	2	90	189.785
2	1	Jamie McMurray	Bass Pro	1	90	188.209
3	20	Matt Kenseth	Home Depot Husky	3	90	187.620
4	15	Clint Bowyer	Charter	7	90	187.108
5	5	Kasey Kahne	Time Warner Cable	14	90	186.984
6	55	Brian Vickers	Aaron's Dream Machine	8	90	186.903
7	88	Dale Earnhardt Jr.	National Guard	4	90	186.710
8	2	Brad Keselowski	Miller Lite	10	90	186.524
9	48	Jimmie Johnson	Lowe's Patriotic	6	90	186.413
10	11	Denny Hamlin	FedEx Express	9	90	185.884
11	41	Kurt Busch	Haas Automation	11	90	185.088
12	14	Tony Stewart	Bass Pro Shops Tracker Boats	12	90	185.068
13	99	Carl Edwards	Fastenal	5	90	184.821
14	34	David Ragan	Taco Bell	13	90	184.030

Provided by STATS LLC and NASCAR - Saturday, May 17, 2014





Fastest Laps Run

The number of laps a driver had the fastest lap in the race. Green Flag Laps in Race: 72

NASCAR Sprint All-Star Race

Charlotte Motor Speedway

May 17, 2014

Rk.	Car Number	Driver	Team	Percent of Fastest Laps	Finish Pos.	Total Fastest Laps
1	4	Kevin Harvick	Hunt Brother's Pizza	26.4	2	19
2	5	Kasey Kahne	Time Warner Cable	13.9	14	10
3	24	Jeff Gordon	Drive to End Hunger	12.5	17	9
4	1	Jamie McMurray	Bass Pro	6.9	1	5
t5	18	Kyle Busch	M&M's	5.6	21	4
t5	48	Jimmie Johnson	Lowe's Patriotic	5.6	6	4
t5	55	Brian Vickers	Aaron's Dream Machine	5.6	8	4
t8	99	Carl Edwards	Fastenal	4.2	5	3
t8	20	Matt Kenseth	Home Depot Husky	4.2	3	3
10	98	Josh Wise	Dogecoin/Reddit.com	2.8	15	2
t11	88	Dale Earnhardt Jr.	National Guard	1.4	4	1
t11	11	Denny Hamlin	FedEx Express	1.4	9	1
t11	2	Brad Keselowski	Miller Lite	1.4	10	1
t11	22	Joey Logano	Shell Pennzoil	1.4	22	1

Provided by STATS LLC and NASCAR - Saturday, May 17, 2014



G



1

Fastest on Restarts Average speed of first two laps under green.

NASCAR Sprint All-Star Race Charlotte Motor Speedway May 17, 2014

Rk.	Car Number	Driver	Team	Finish Pos.	Average Speed
1	4	Kevin Harvick	Hunt Brother's Pizza	2	187.376
2	18	Kyle Busch	M&M's	21	187.290
3	1	Jamie McMurray	Bass Pro	1	187.191
4	99	Carl Edwards	Fastenal	5	186.959
5	2	Brad Keselowski	Miller Lite	10	186.661
6	5	Kasey Kahne	Time Warner Cable	14	186.514
7	24	Jeff Gordon	Drive to End Hunger	17	186.099
8	48	Jimmie Johnson	Lowe's Patriotic	6	186.048
9	20	Matt Kenseth	Home Depot Husky	3	185.900
10	15	Clint Bowyer	Charter	7	185.799
11	88	Dale Earnhardt Jr.	National Guard	4	185.567
12	11	Denny Hamlin	FedEx Express	9	185.525
13	47	A J Allmendinger	Freightliner/Miller Welders	20	185.435
14	55	Brian Vickers	Aaron's Dream Machine	8	185.251
15	41	Kurt Busch	Haas Automation	11	185.157
16	22	Joey Logano	Shell Pennzoil	22	184.908
17	16	Greg Biffle	3M	19	184.557
18	31	Ryan Newman	CAT/Quicken Loans	16	183.875
19	78	Martin Truex Jr.	Furniture Row	18	183.557
20	14	Tony Stewart	Bass Pro Shops Tracker Boats	12	183.389
21	34	David Ragan	Taco Bell	13	182.385
22	98	Josh Wise	Dogecoin/Reddit.com	15	181.704







Green Flag Passes

Drivers with the most passes during green flag conditions in the race.

NASCAR Sprint All-Star Race Charlotte Motor Speedway May 17, 2014

Rk.	Car Number	Driver	Team	Finish Pos.	Green Flag Passes
1	41	Kurt Busch	Haas Automation	11	53
2	11	Denny Hamlin	FedEx Express	9	45
t3	15	Clint Bowyer	Charter	7	40
t3	2	Brad Keselowski	Miller Lite	10	40
t3	31	Ryan Newman	CAT/Quicken Loans	16	40
6	20	Matt Kenseth	Home Depot Husky	3	39
7	4	Kevin Harvick	Hunt Brother's Pizza	2	35
t8	88	Dale Earnhardt Jr.	National Guard	4	34
t8	99	Carl Edwards	Fastenal	5	34
10	48	Jimmie Johnson	Lowe's Patriotic	6	32
11	5	Kasey Kahne	Time Warner Cable	14	31
12	55	Brian Vickers	Aaron's Dream Machine	8	29
13	24	Jeff Gordon	Drive to End Hunger	17	28
14	16	Greg Biffle	3M	19	25
15	1	Jamie McMurray	Bass Pro	1	19
16	78	Martin Truex Jr.	Furniture Row	18	17
17	14	Tony Stewart	Bass Pro Shops Tracker Boats	12	15
18	34	David Ragan	Taco Bell	13	12
19	18	Kyle Busch	M&M's	21	9
20	22	Joey Logano	Shell Pennzoil	22	7
t21	47	A J Allmendinger	Freightliner/Miller Welders	20	6
t21	98	Josh Wise	Dogecoin/Reddit.com	15	6





U



Green Flag Speed Fastest drivers during green flag conditions in the race.

NASCAR Sprint All-Star Race Charlotte Motor Speedway May 17, 2014

Rk.	Car Number	Driver	Team	Finish Pos.	Green Flag Speed
1	4	Kevin Harvick	Hunt Brother's Pizza	2	188.784
2	5	Kasey Kahne	Time Warner Cable	14	187.444
3	1	Jamie McMurray	Bass Pro	1	187.385
4	88	Dale Earnhardt Jr.	National Guard	4	187.157
5	20	Matt Kenseth	Home Depot Husky	3	187.142
6	48	Jimmie Johnson	Lowe's Patriotic	6	187.042
7	55	Brian Vickers	Aaron's Dream Machine	8	186.804
8	2	Brad Keselowski	Miller Lite	10	186.673
9	15	Clint Bowyer	Charter	7	186.415
10	99	Carl Edwards	Fastenal	5	186.346
11	41	Kurt Busch	Haas Automation	11	185.639
12	14	Tony Stewart	Bass Pro Shops Tracker Boats	12	184.359
13	11	Denny Hamlin	FedEx Express	9	183.562
14	34	David Ragan	Taco Bell	13	183.206
15	98	Josh Wise	Dogecoin/Reddit.com	15	182.200

. .





///**II NASCAR**.

Laps in Top 15

The number of laps that a driver was within the top 15 positions in the race.

Laps in Race: 90

NASCAR Sprint All-Star Race

Charlotte Motor Speedway

May 17, 2014

Rk.	Car Number	Driver	Team	Percentage of Laps in Top 15	Finish Pos.	Laps in Top 15
t1	88	Dale Earnhardt Jr.	National Guard	100.0	4	90
t1	99	Carl Edwards	Fastenal	100.0	5	90
t1	4	Kevin Harvick	Hunt Brother's Pizza	100.0	2	90
t1	48	Jimmie Johnson	Lowe's Patriotic	100.0	6	90
t1	5	Kasey Kahne	Time Warner Cable	100.0	14	90
6	20	Matt Kenseth	Home Depot Husky	96.7	3	87
t7	1	Jamie McMurray	Bass Pro	94.4	1	85
t7	55	Brian Vickers	Aaron's Dream Machine	94.4	8	85
t9	15	Clint Bowyer	Charter	88.9	7	80
t9	2	Brad Keselowski	Miller Lite	88.9	10	80
11	31	Ryan Newman	CAT/Quicken Loans	78.9	16	71
12	41	Kurt Busch	Haas Automation	77.8	11	70
13	11	Denny Hamlin	FedEx Express	68.9	9	62
14	24	Jeff Gordon	Drive to End Hunger	66.7	17	60
15	14	Tony Stewart	Bass Pro Shops Tracker Boats	38.9	12	35
16	78	Martin Truex Jr.	Furniture Row	37.8	18	34
17	34	David Ragan	Taco Bell	34.4	13	31
18	47	A J Allmendinger	Freightliner/Miller Welders	33.3	20	30
t19	18	Kyle Busch	M&M's	27.8	21	25
t19	22	Joey Logano	Shell Pennzoil	27.8	22	25
21	16	Greg Biffle	3M	25.6	19	23
22	98	Josh Wise	Dogecoin/Reddit.com	18.9	15	17







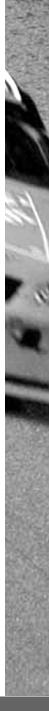
Laps Led

Number of laps the driver led in the race. Laps in Race: 90

NASCAR Sprint All-Star Race Charlotte Motor Speedway May 17, 2014

	Car			Percent of	Finish	Laps
Rk.	Number	Driver	Team	Laps Led	Pos.	Led
1	1	Jamie McMurray	Bass Pro	34.4	1	31
2	5	Kasey Kahne	Time Warner Cable	22.2	14	20
3	99	Carl Edwards	Fastenal	20.0	5	18
4	18	Kyle Busch	M&M's	12.2	21	11
t5	11	Denny Hamlin	FedEx Express	5.6	9	5
t5	4	Kevin Harvick	Hunt Brother's Pizza	5.6	2	5

Provided by STATS LLC and NASCAR - Saturday, May 17, 2014



STRTS.





. .

Quality Passes

Passing a car running in the Top 15 while under a green flag.

NASCAR Sprint All-Star Race Charlotte Motor Speedway May 17, 2014

Rk.	Car Number	Driver	Team	Finish Pos.	Quality Passes
1	4	Kevin Harvick	Hunt Brother's Pizza	2	35
2	5	Kasey Kahne	Time Warner Cable	14	31
t3	15	Clint Bowyer	Charter	7	30
t3	48	Jimmie Johnson	Lowe's Patriotic	6	30
t5	88	Dale Earnhardt Jr.	National Guard	4	29
t5	20	Matt Kenseth	Home Depot Husky	3	29
t5	55	Brian Vickers	Aaron's Dream Machine	8	29
8	24	Jeff Gordon	Drive to End Hunger	17	28
9	41	Kurt Busch	Haas Automation	11	27
10	99	Carl Edwards	Fastenal	5	25
11	31	Ryan Newman	CAT/Quicken Loans	16	23
12	11	Denny Hamlin	FedEx Express	9	19
13	2	Brad Keselowski	Miller Lite	10	17
14	16	Greg Biffle	3M	19	14
15	1	Jamie McMurray	Bass Pro	1	11
16	18	Kyle Busch	M&M's	21	9
t17	47	A J Allmendinger	Freightliner/Miller Welders	20	6
t17	22	Joey Logano	Shell Pennzoil	22	6
t17	78	Martin Truex Jr.	Furniture Row	18	6
20	14	Tony Stewart	Bass Pro Shops Tracker Boats	12	4
t21	34	David Ragan	Taco Bell	13	3
t21	98	Josh Wise	Dogecoin/Reddit.com	15	3







Speed by Quarter

Difference between the Average Green Flag Speed of the Driver from the Field in each Quarter Only includes drivers finishing within five laps of the leader.

NASCAR Sprint All-Star Race

Charlotte Motor Speedway

May 17, 2014

Rk.	Car Number	Driver	Finish Pos.	Q1	Q2	Q3	Q4	Total
1	4	Kevin Harvick	2	1.333	2.812	2.608	3.026	2.377
2	1	Jamie McMurray	1	.082	1.161	1.227	2.367	1.198
3	5	Kasey Kahne	14	1.455	3.823	2.357	-1.841	1.122
4	20	Matt Kenseth	3	.311	.496	.686	1.494	.773
5	88	Dale Earnhardt Jr.	4	.567	.644	1.020	.711	.724
6	48	Jimmie Johnson	6	.946	.625	1.810	361	.699
7	2	Brad Keselowski	10	.087	.767	.968	.396	.496
8	55	Brian Vickers	8	370	.169	1.311	.524	.362
9	99	Carl Edwards	5	1.364	1.103	919	456	.279
10	15	Clint Bowyer	7	.808	509	509	.313	.133
11	41	Kurt Busch	11	-1.029	288	-1.094	031	619
12	11	Denny Hamlin	9	-1.246	-9.177	001	.343	-1.836
13	14	Tony Stewart	12	-2.048	-2.291	-2.344	-1.431	-1.978
14	34	David Ragan	13	-3.539	-3.831	-2.578	-2.618	-3.109
15	98	Josh Wise	15	-4.224	-3.848	-3.537	-4.443	-4.067

Provided by STATS LLC and NASCAR - Saturday, May 17, 2014

STRTS.



///**II NASCAR**.

Speed In Traffic

Speed when there is another vehicle within one car length (green conditions only).

NASCAR Sprint All-Star Race Charlotte Motor Speedway May 17, 2014

Rk.	Car Number	Driver	Team	Finish Pos.	Speed
1	4	Kevin Harvick	Hunt Brother's Pizza	2	188.859
2	47	A J Allmendinger	Freightliner/Miller Welders	20	188.202
3	22	Joey Logano	Shell Pennzoil	22	188.024
4	1	Jamie McMurray	Bass Pro	1	188.015
5	24	Jeff Gordon	Drive to End Hunger	17	187.727
6	5	Kasey Kahne	Time Warner Cable	14	187.592
7	18	Kyle Busch	M&M's	21	187.243
8	55	Brian Vickers	Aaron's Dream Machine	8	186.891
9	2	Brad Keselowski	Miller Lite	10	186.746
10	20	Matt Kenseth	Home Depot Husky	3	186.570
11	48	Jimmie Johnson	Lowe's Patriotic	6	186.222
12	88	Dale Earnhardt Jr.	National Guard	4	185.965
13	99	Carl Edwards	Fastenal	5	185.468
14	15	Clint Bowyer	Charter	7	185.408
15	16	Greg Biffle	3M	19	185.361
16	14	Tony Stewart	Bass Pro Shops Tracker Boats	12	184.785
17	78	Martin Truex Jr.	Furniture Row	18	184.390
18	41	Kurt Busch	Haas Automation	11	184.296
19	98	Josh Wise	Dogecoin/Reddit.com	15	183.110
20	34	David Ragan	Taco Bell	13	182.732
21	11	Denny Hamlin	FedEx Express	9	182.191
22	31	Ryan Newman	CAT/Quicken Loans	16	181.619

